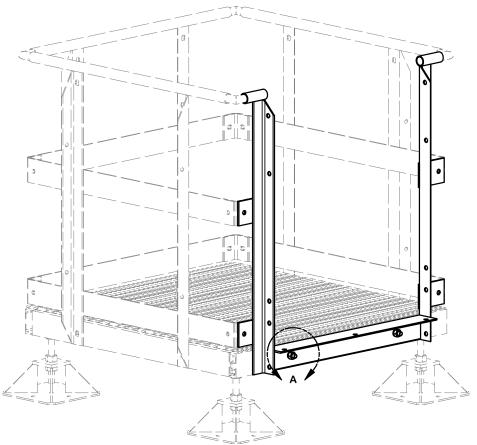
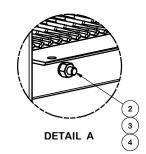
NOTE: PLATFORM, FOOTPADS, HANDRAILS, AND HANDRAIL SPLICES ARE NOT INCLUDED.

		PARTS LIST									
	ITEM	QTY	PART NO.	PART DESCRIPTION	LENGTH	UNIT WT.	NET WT.				
	1	1	X-MAW	MODULAR EQUIPMENT PLATFORM ACCESS WELDMENT		53.54	53.54				
2 2		2	G58134	5/8" x 1-3/4" HDG BOLT	1 3/4 in	0.27	0.54				
	3	2	G58LW	5/8" HDG LOCKWASHER	5/32 in	0.03	0.05				
	4	2	G58NUT	5/8" HDG HEAVY 2H HEX NUT	5/8 in	0.13	0.26				
					-	TOTAL WT. #	122.68				





TOLERANCE NOTES

TOLERANCES ON DIMENSIONS, UNLESS OTHERWISE NOTED ARE: SAWED, SHEARED AND GAS CUT EDGES (± 0.030°) DRILLED AND GAS CUT HOLES (± 0.030°) - NO CONING OF HOLES LASER CUT EDGES AND HOLES (± 0.010°) - NO CONING OF HOLES BENDS ARE ± 1/2 DEGREE

ALL OTHER MACHINING (± 0.030") ALL OTHER ASSEMBLY (± 0.060")

PROPRIETARY NOTE:
THE DATA AND TECHNIQUES CONTAINED IN THIS DRAWING ARE PROPRIETARY INFORMATION OF VALMONT
INDUSTRIES AND CONSIDERED A TRADE SECRET. ANY USE OR DISCLOSURE WITHOUT THE CONSENT OF
VALMONT INDUSTRIES IS STRUCTLY PROHIBITED.

DESCRIPTION

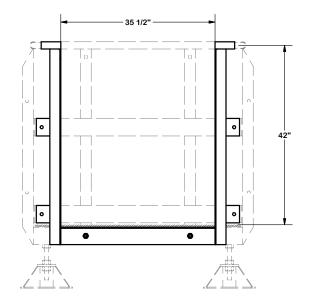
OPEN HANDRAIL ACCESS FOR STAIRS, RAMP, ETC.

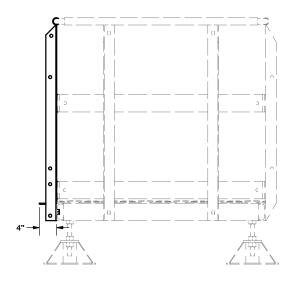


Engineering Support Team: 1-888-753-7446

Locations: New York, NY Atlanta, GA Los Angeles, CA Plymouth, IN Salem, OR Dallas, TX

							1	
CPD NO.		o.	DRAWN BY		ENG. APPROVAL		PART NO.	- 1
								<u> </u>
	1		CEK 2/2/2016		i		MOPEN-4	۱.
				,,_,			WOT LIT	
	CLASS	SUB	DRAWING U	SAGE	CHECKED	RY	DWG, NO.	Ŧ
	102,100	000	510.000	0/102	0.1.20.122			
	81	02	ו ביווס	TOMER	IBMC	3/13/2016	MOPEN-4	10
	ויטן	02	003	OWIER	DIVIC	3/13/2010	IVIOFEIN-4	ı
							,	





SAWED, SHEARED A DRILLED AND GAS G	IMENSIONS, UNLESS OTHERWISE NOTED ARE: AND GAS CUT EDGES (± 0.030") CUT HOLES (± 0.030") - NO CONING OF HOLES AND HOLES (± 0.010") - NO CONING OF HOLES GREE IING (± 0.030")	ESCRIPTION	OPEN HANDRAIL A FOR STAIRS, RAMP		Engineering Support Team: 1-888-753-7446 Pymouth, Salem, OR Dallas, TX PART NO. Locations: New York, New	s, CA
	INTAINED IN THIS DRAWING ARE PROPRIETARY INFORMATION OF VALMONT A TRADE SECRET. ANY USE OR DISCLOSURE WITHOUT THE CONSENT OF			CHECKED BY BMC 3/13/2016	DWG. NO. MOPEN-4	OF 2